


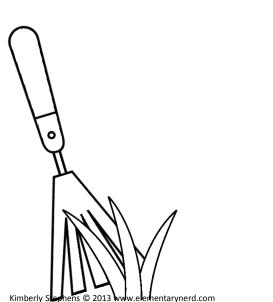
Word Study Booklet


For Kindergarten and 1<sup>st</sup> Grade

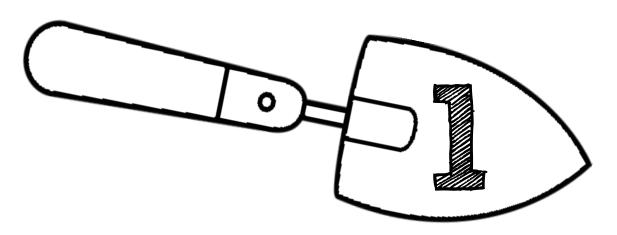
## Jord



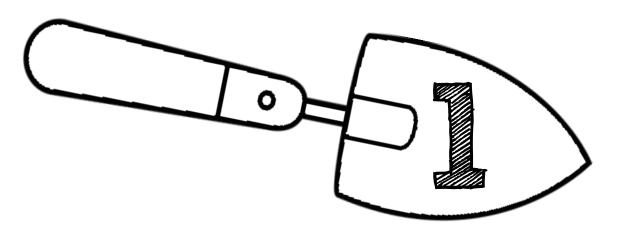
## 










Choose a spelling word to place in the middle of the flower. Write all the words you can think of that go with that word in the flower petals.





Choose a spelling word to place in the middle of the flower. Write all the words you can think of that go with that word in the flower petals.

























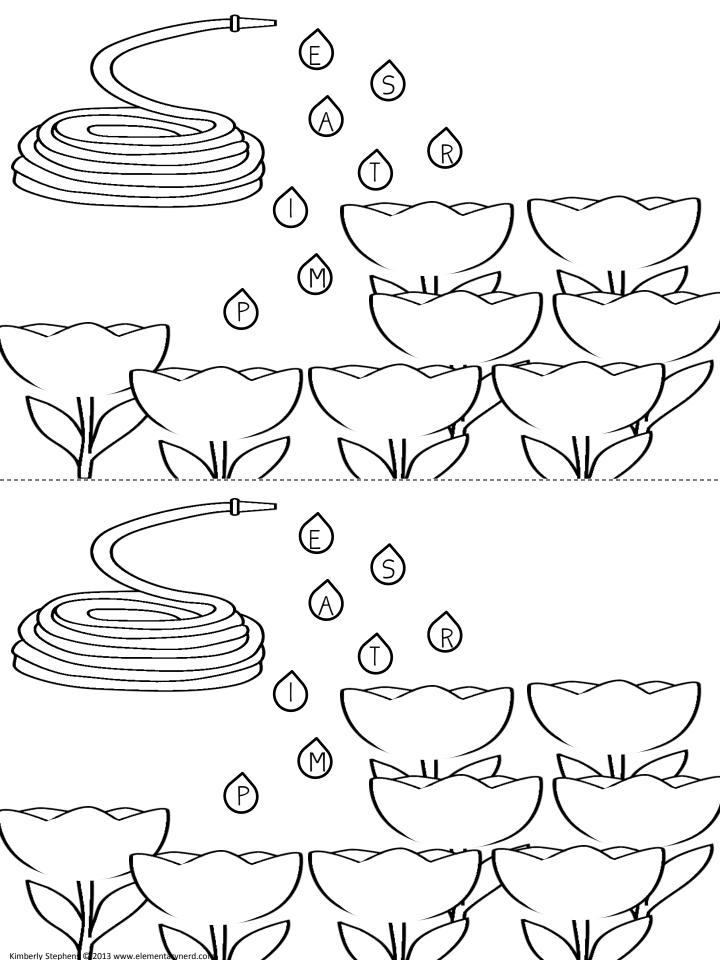


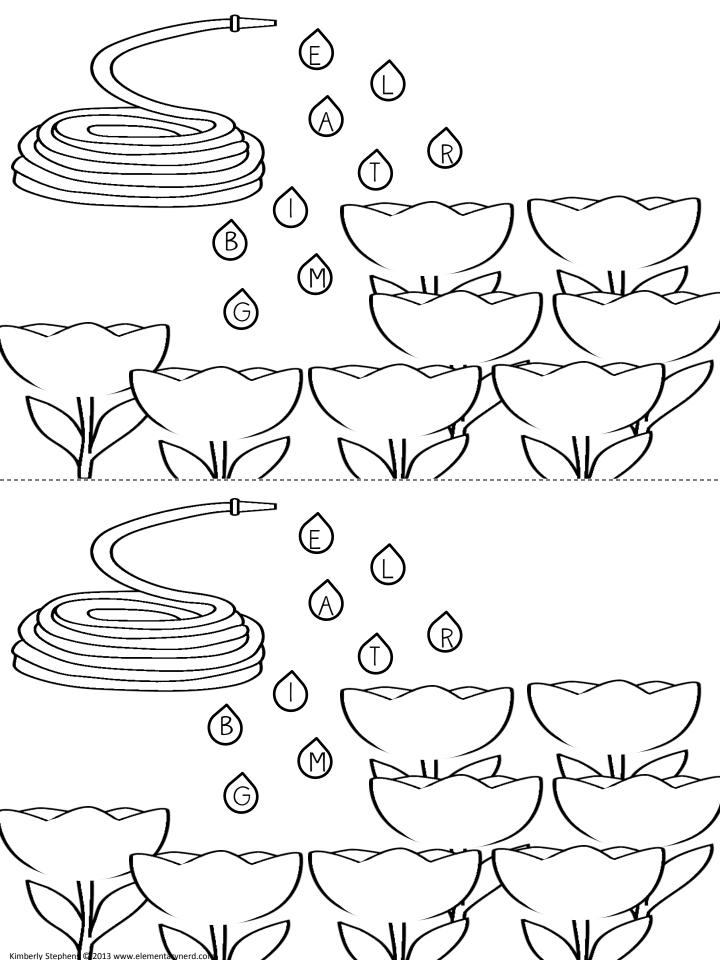


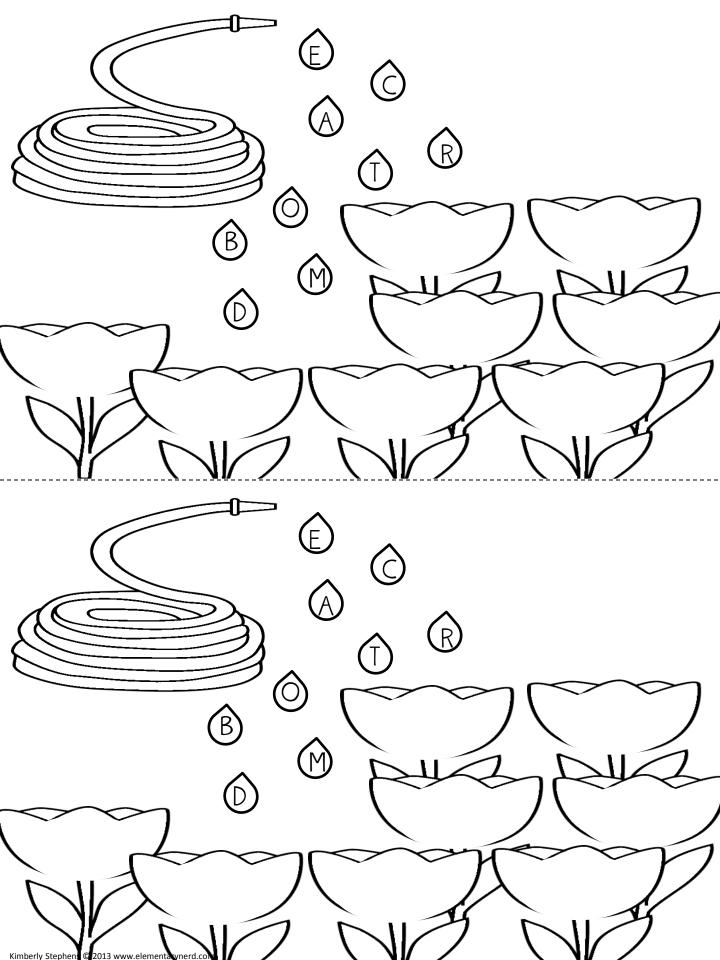
What words can you create from the letters in the water drops? Write the words on the flowers and watch your garden grow!




What words can you create from the letters in the water drops? Write the words on the flowers and watch your garden grow!













Fill in the ladybugs' spots by spelling the words that the sentence describes




Fill in the ladybugs' spots by spelling the words that the sentence describes









Write your spelling words on the bumblebee's stripes, then write each word in a sentence on the clouds.





Write your spelling words on the bumblebee's stripes, then write each word in a sentence on the clouds.


Kimberly Stenhens © 2013 www elementarynerd com














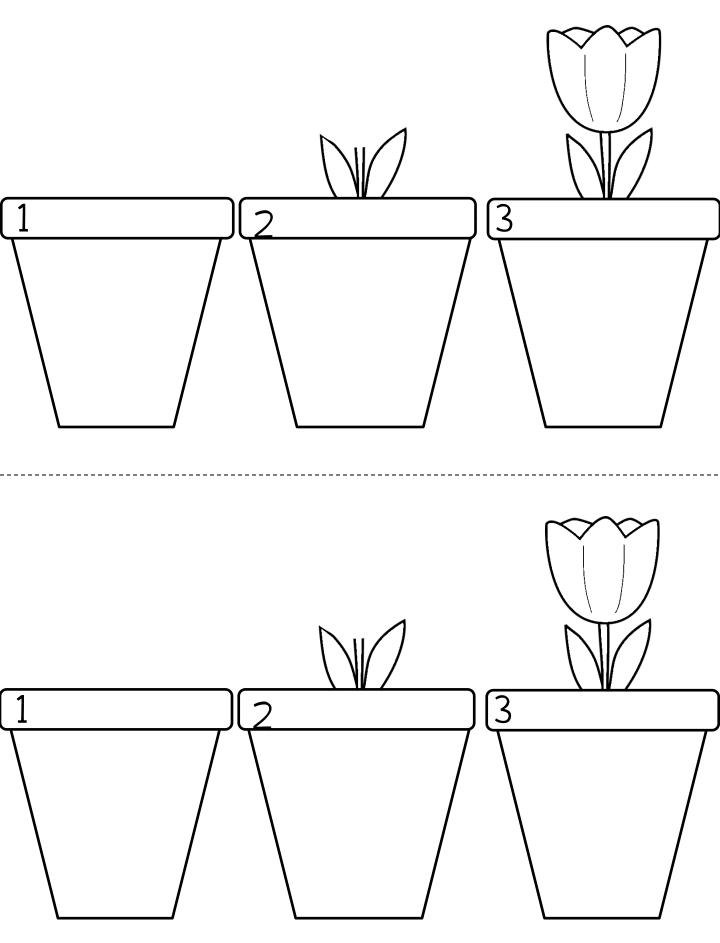






Write a sentence on the first flower pot, then grow the sentence as the flower grows.




Write a sentence on the first flower pot, then grow the sentence as the flower grows.











Fonts: <u>www.kevinandamanda.com</u> <u>www.dafont.com</u>

Clipart: www.scrappindoodles.com

I hope that you and your students enjoy this unit and find it useful in your classroom! Please remember that all activities are created by Kimberly Stephens of <a href="www.elementarynerd.com">www.elementarynerd.com</a>. I would greatly appreciate any and all comments and suggestions and will gladly answer any questions you may have. I ask that any mention of my products on your own blog result in a link back to my TPT store or <a href="www.elementarynerd.com">www.elementarynerd.com</a>.

Check me out online and please rate me and follow me on TPT!